## PennNet and MAGPI

Shumon Huque University of Pennsylvania April 1st 2009 This presentation was prepared for Roch Guerin's TCOM 502 course (Advanced Networking) at Penn in April 2009. I was invited to speak to the class about the architecture and design of the campus network.

# PennNet: at a glance

- University of Penn's campus data network
- 40,000 nodes
- > 200 buildings
- 400 subnets
- Primarily Switched Ethernet (10, 100, 1000, 10000)
- Distributed core (5 locations or NAPs)
- 2 commercial ISPs
- I connection to Internet2 (via MAGPI)

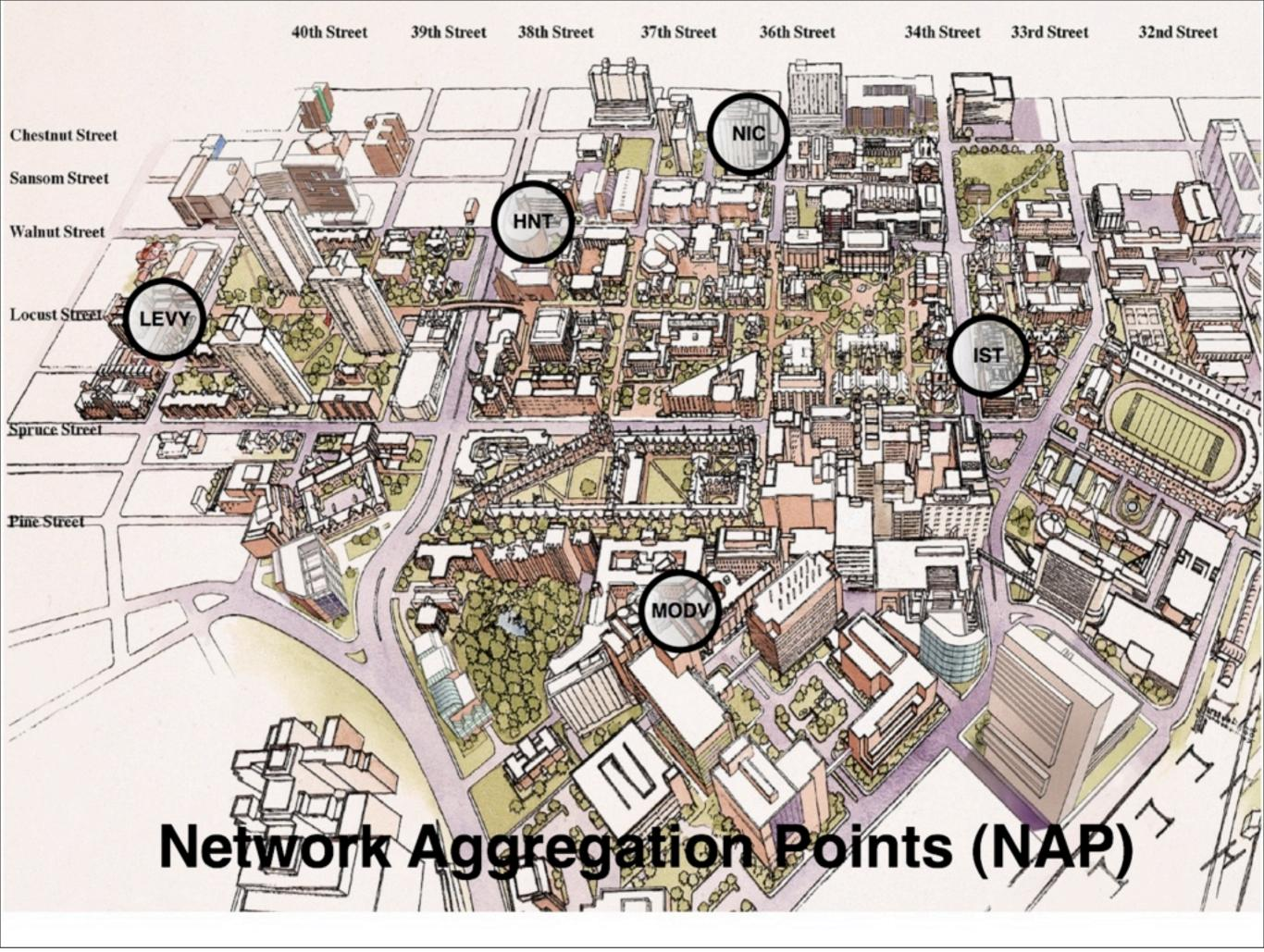
## Penn address space

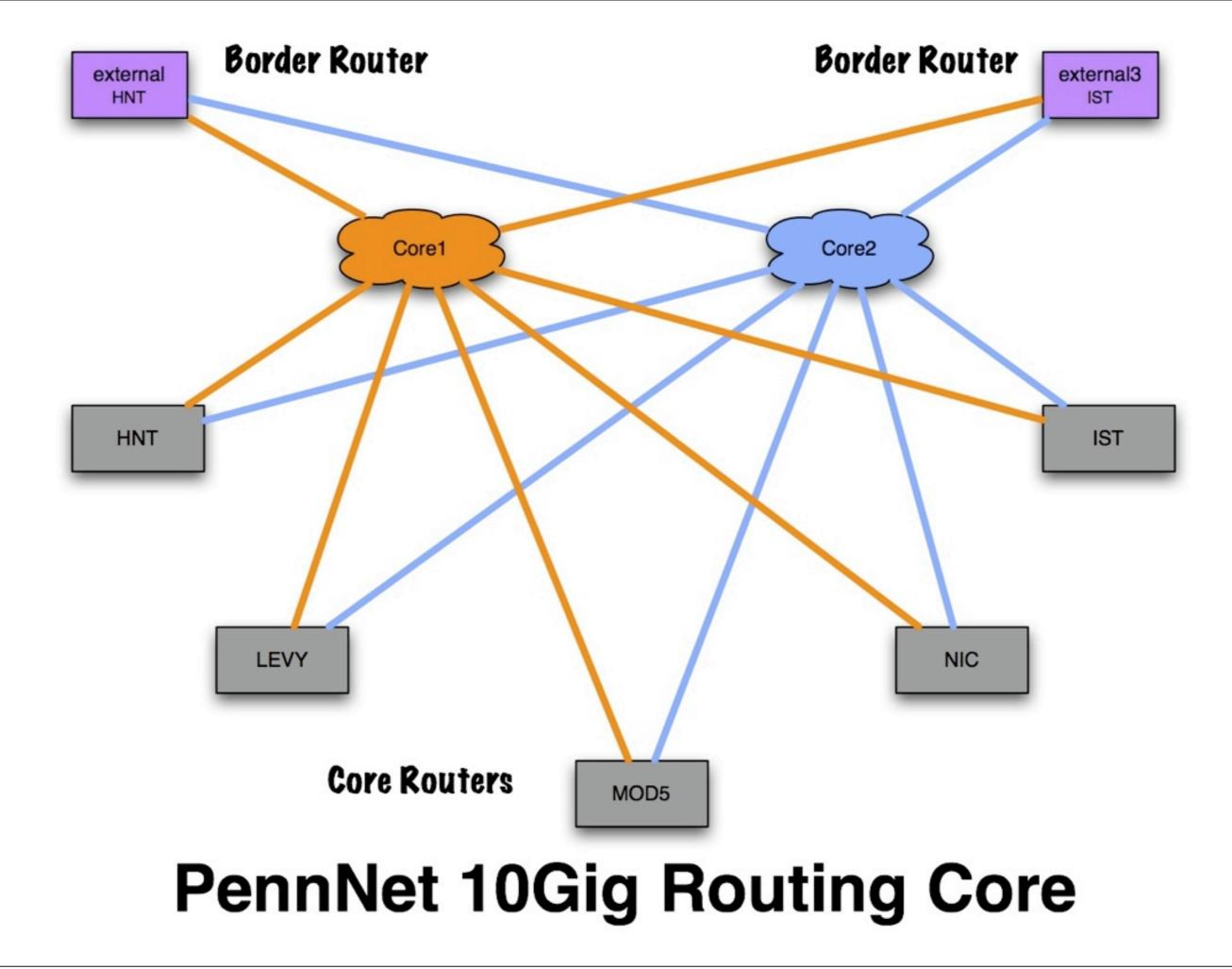
- IPv4 (AS 55):
  - 165.123.0.0/16
  - 128.91.0.0/16
  - |30.9|.0.0/|6
  - 158.130.0.0/16
  - 192.84.2.0/24

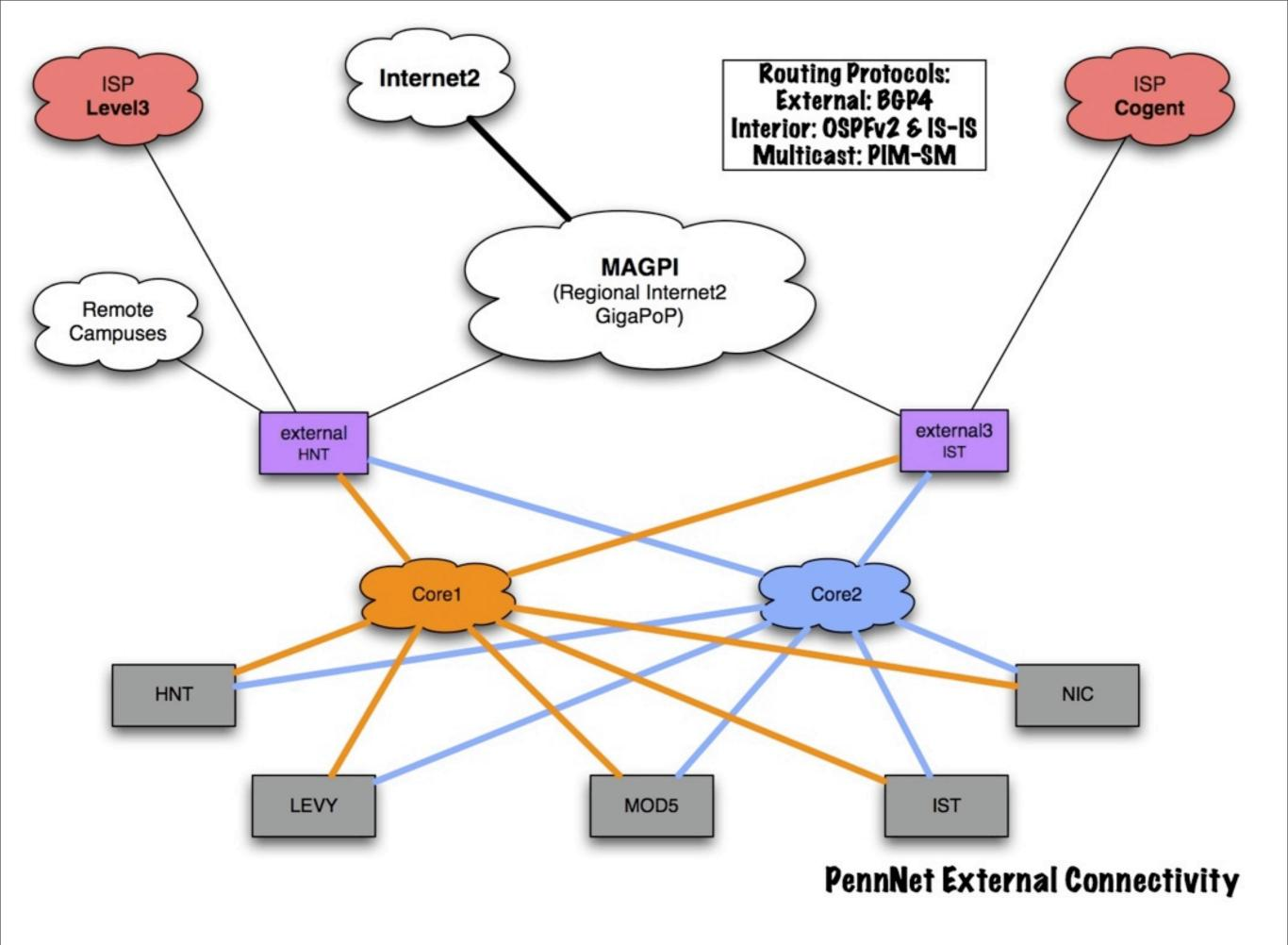
- IPv6 (AS 55):
  - 2001:468:1802::/48
  - 2607:f470::/32
- MAGPI (AS 10466)
  - 216.27.96.0/20
  - 2001:468:1800::/40

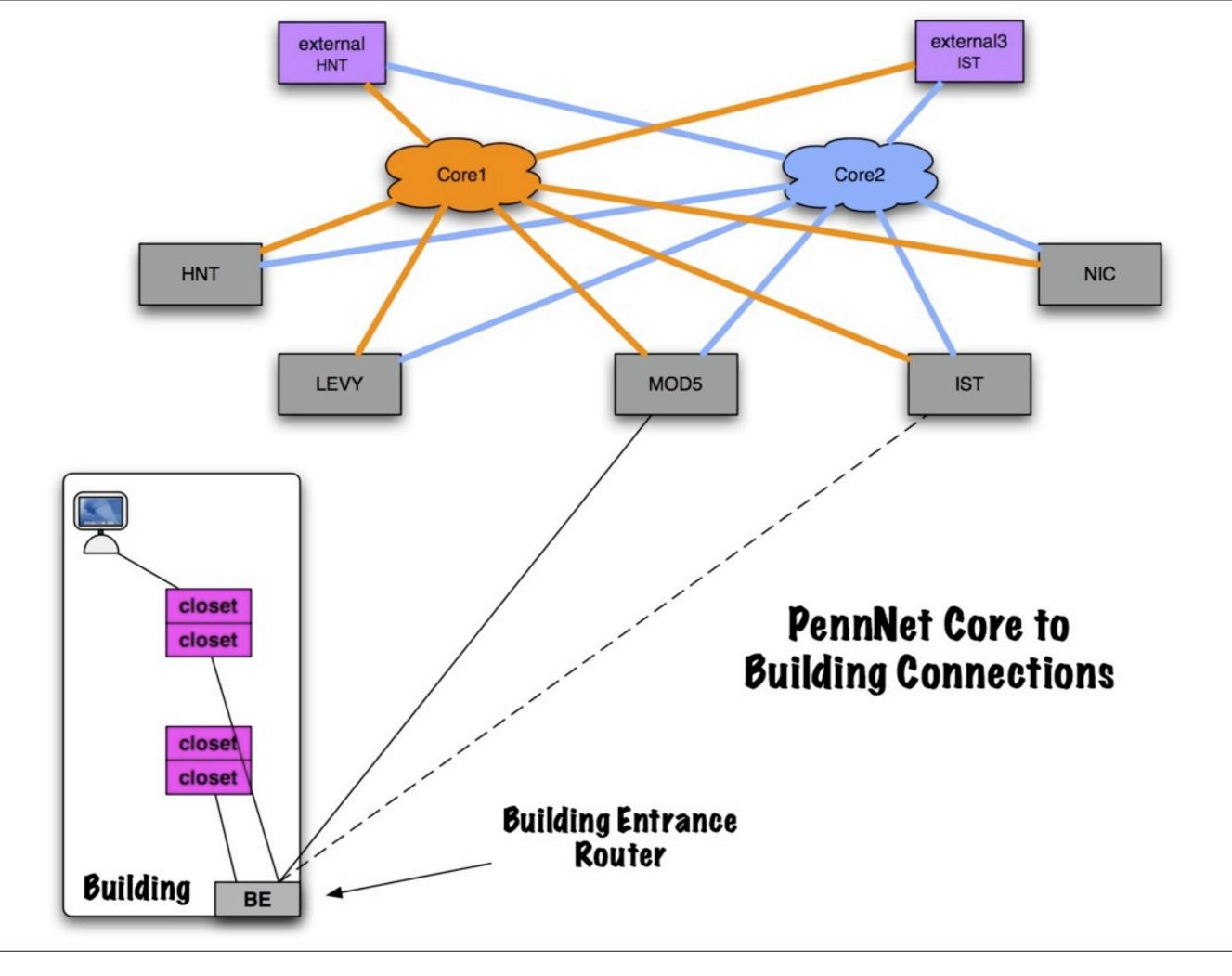
# Routing Protocols

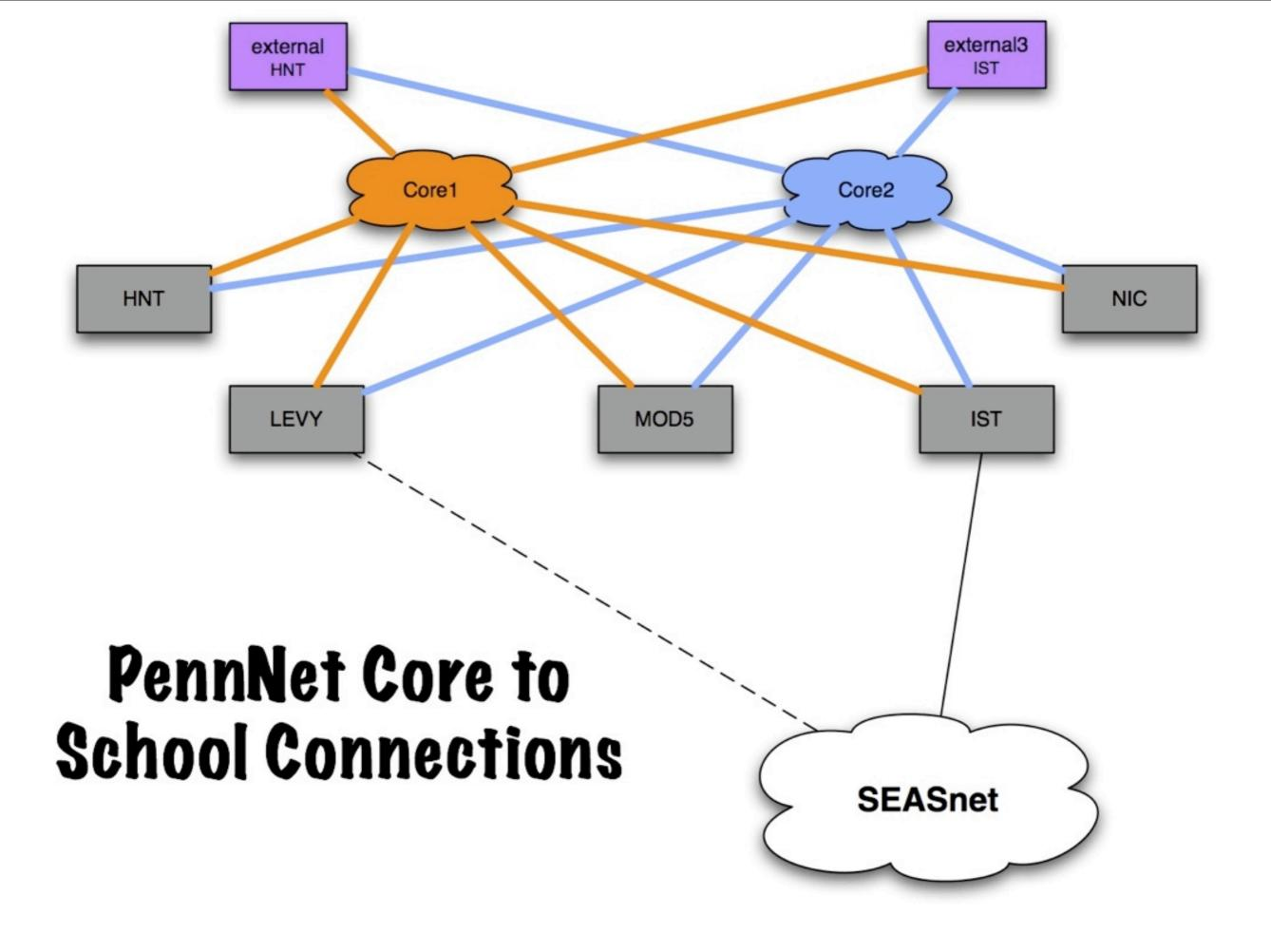
- Interior Routing
  - OSPF version 2 (IPv4)
  - IS-IS (IPv6)
- Exterior Routing
  - BGP4
- Multicast Routing
  - IGMP, PIM Sparse Mode, MSDP, M-BGP

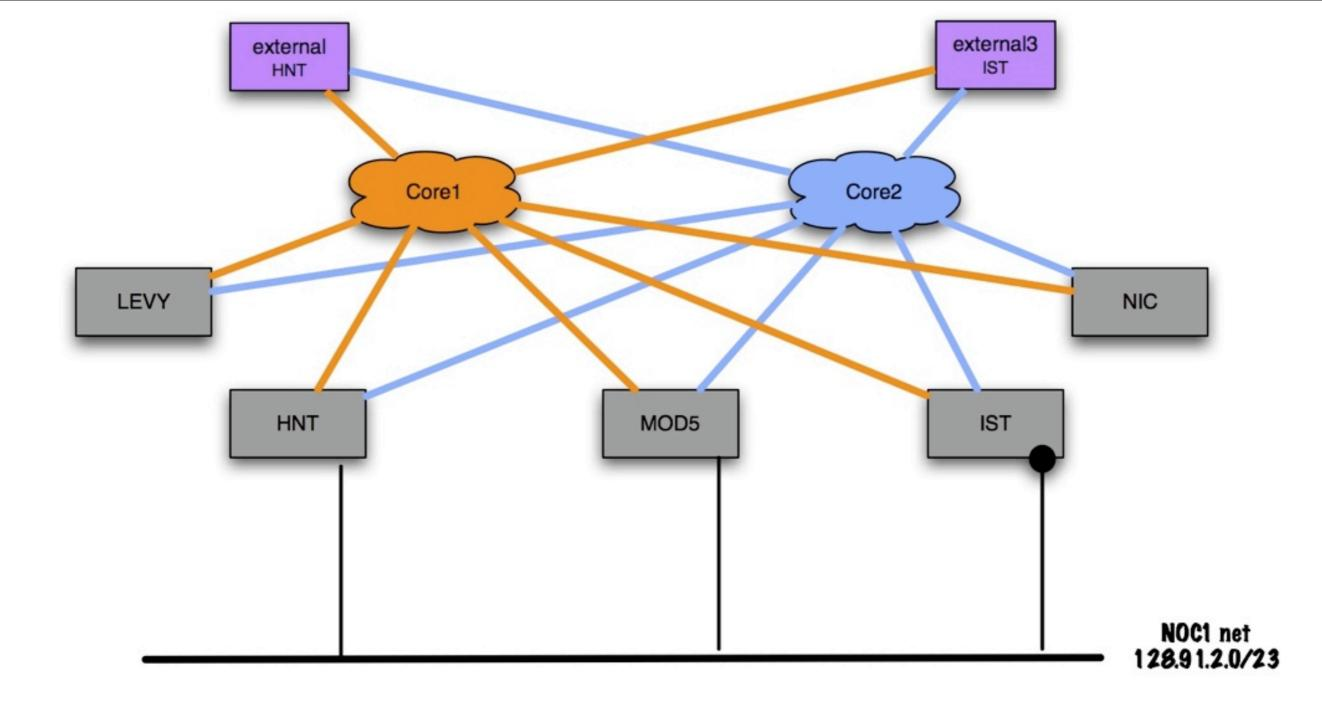




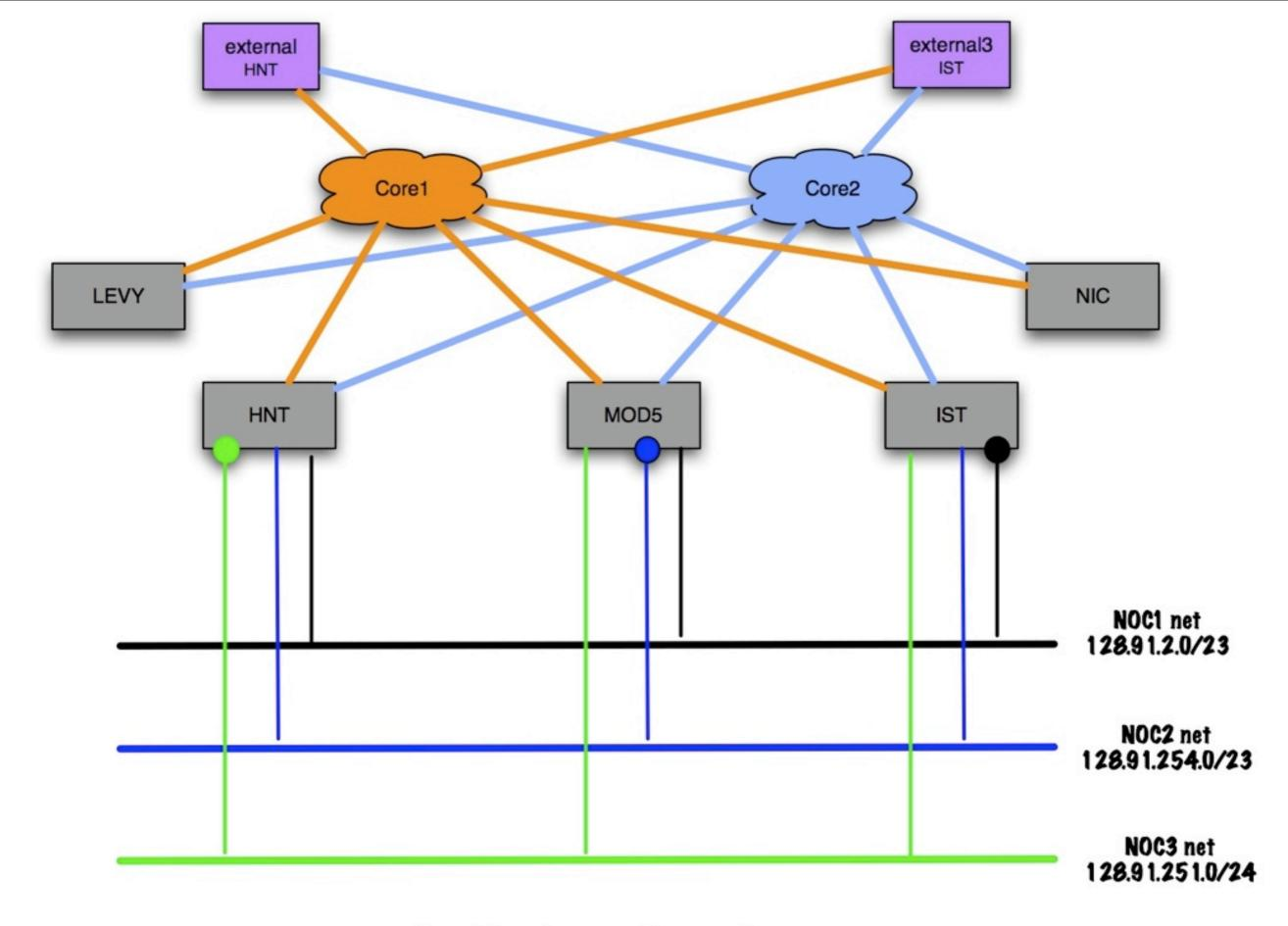




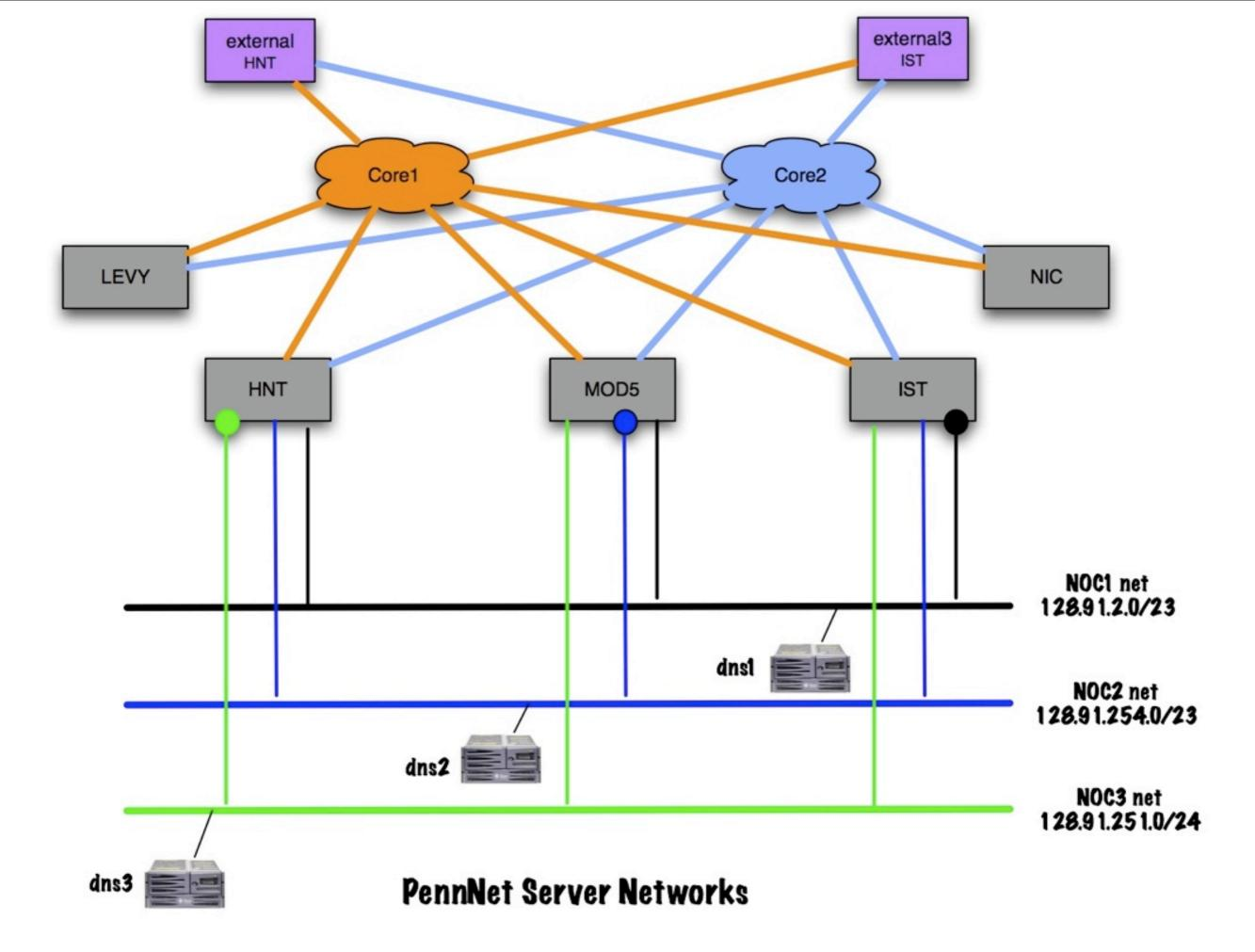


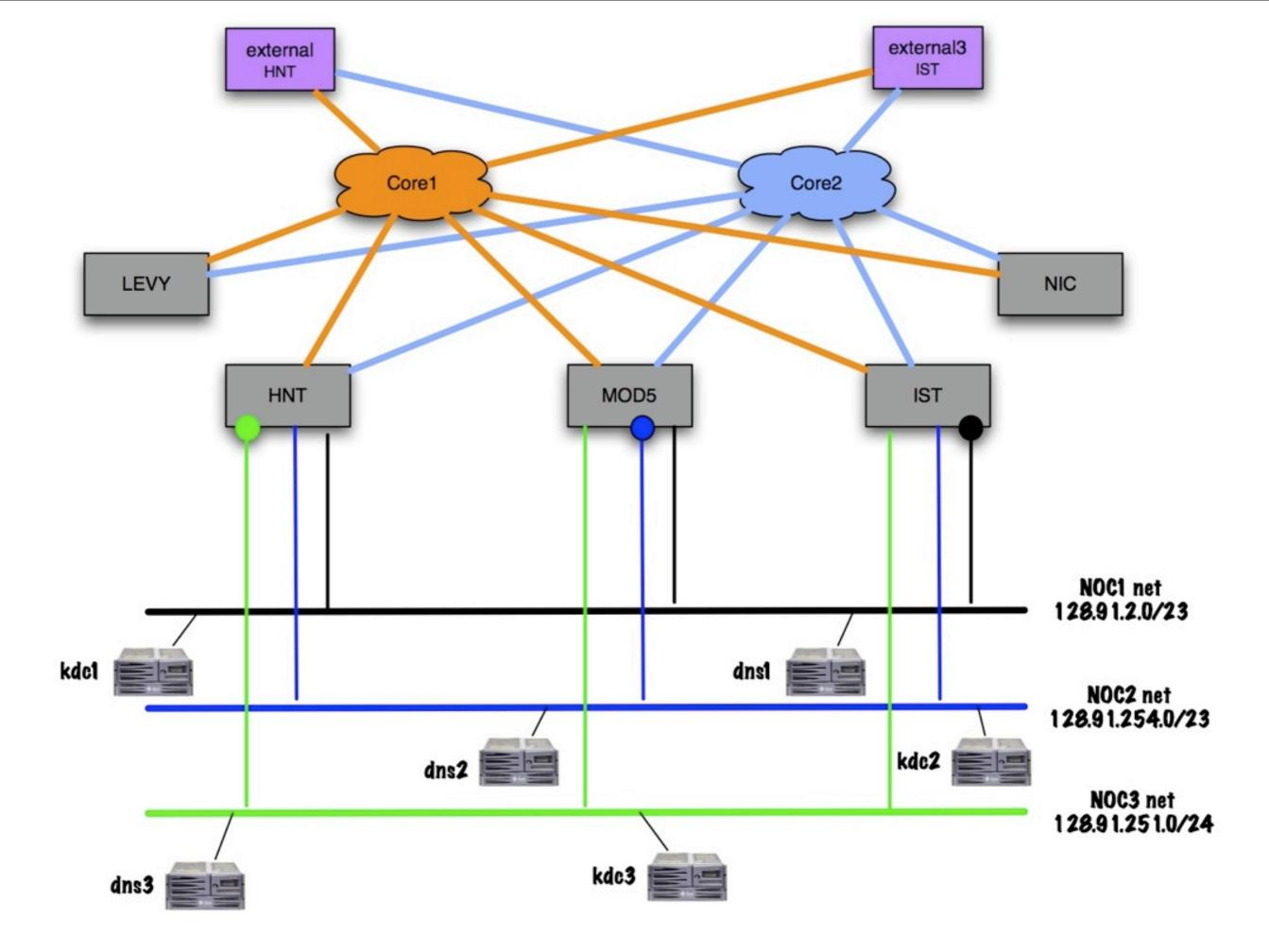


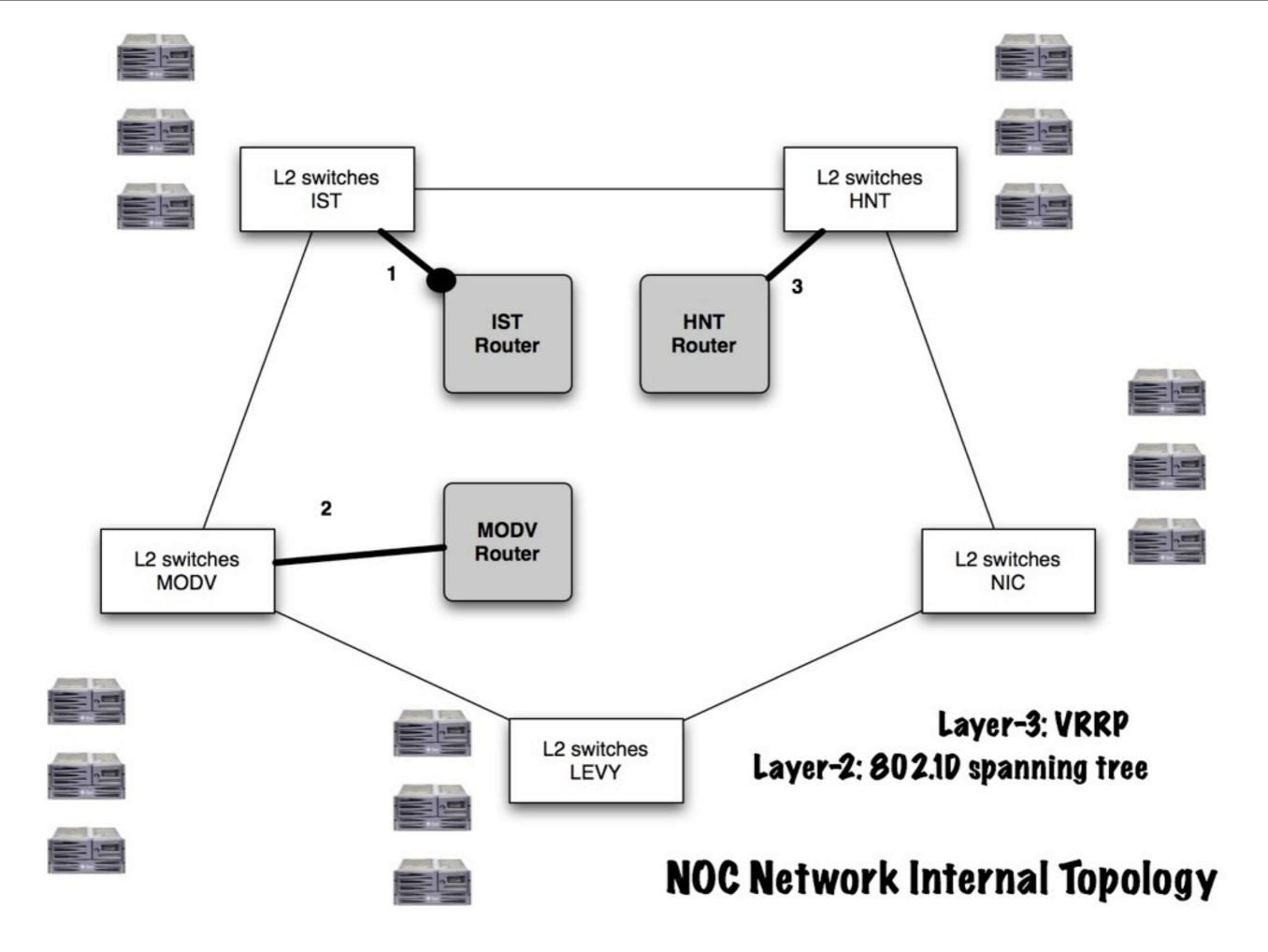
#### **PennNet Server Networks**

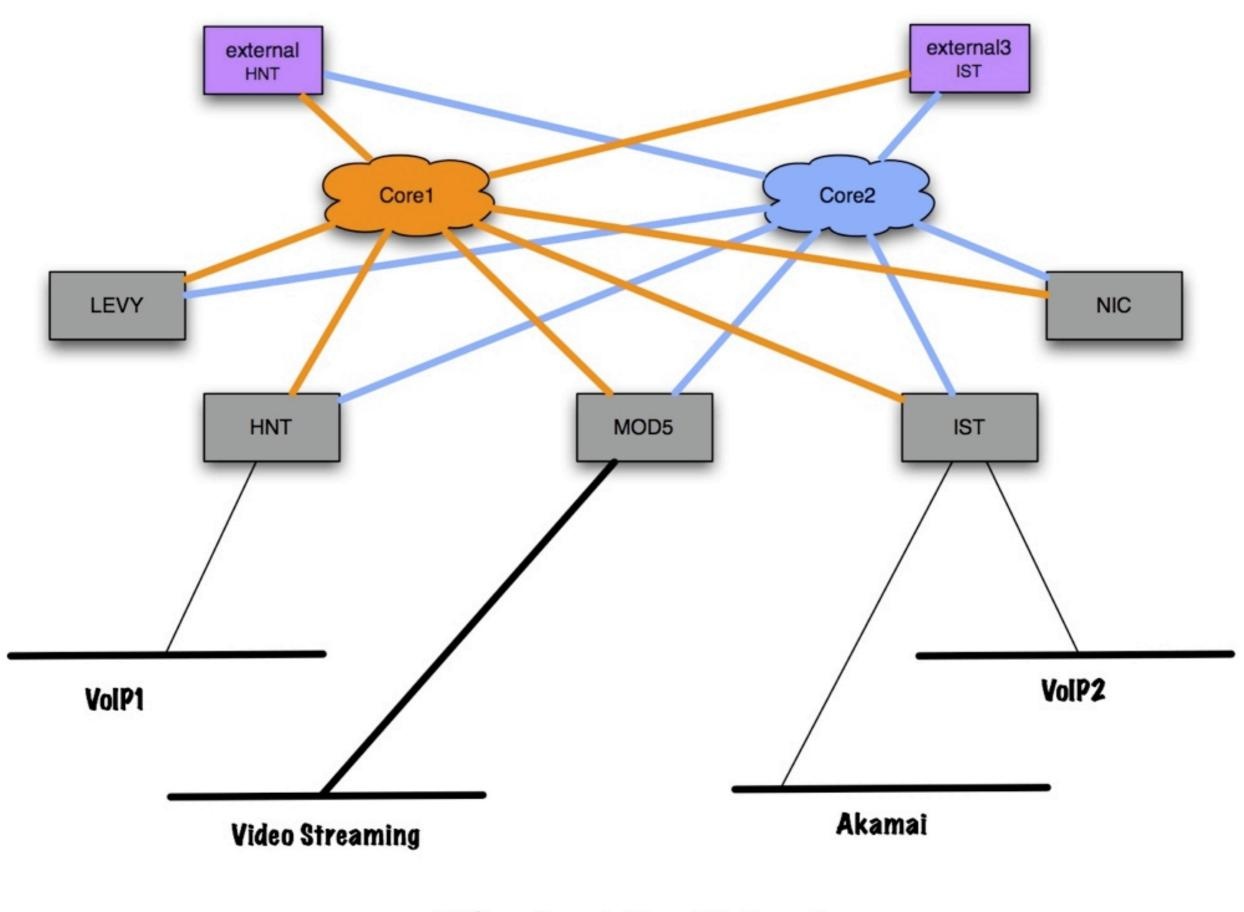


**PennNet Server Networks** 

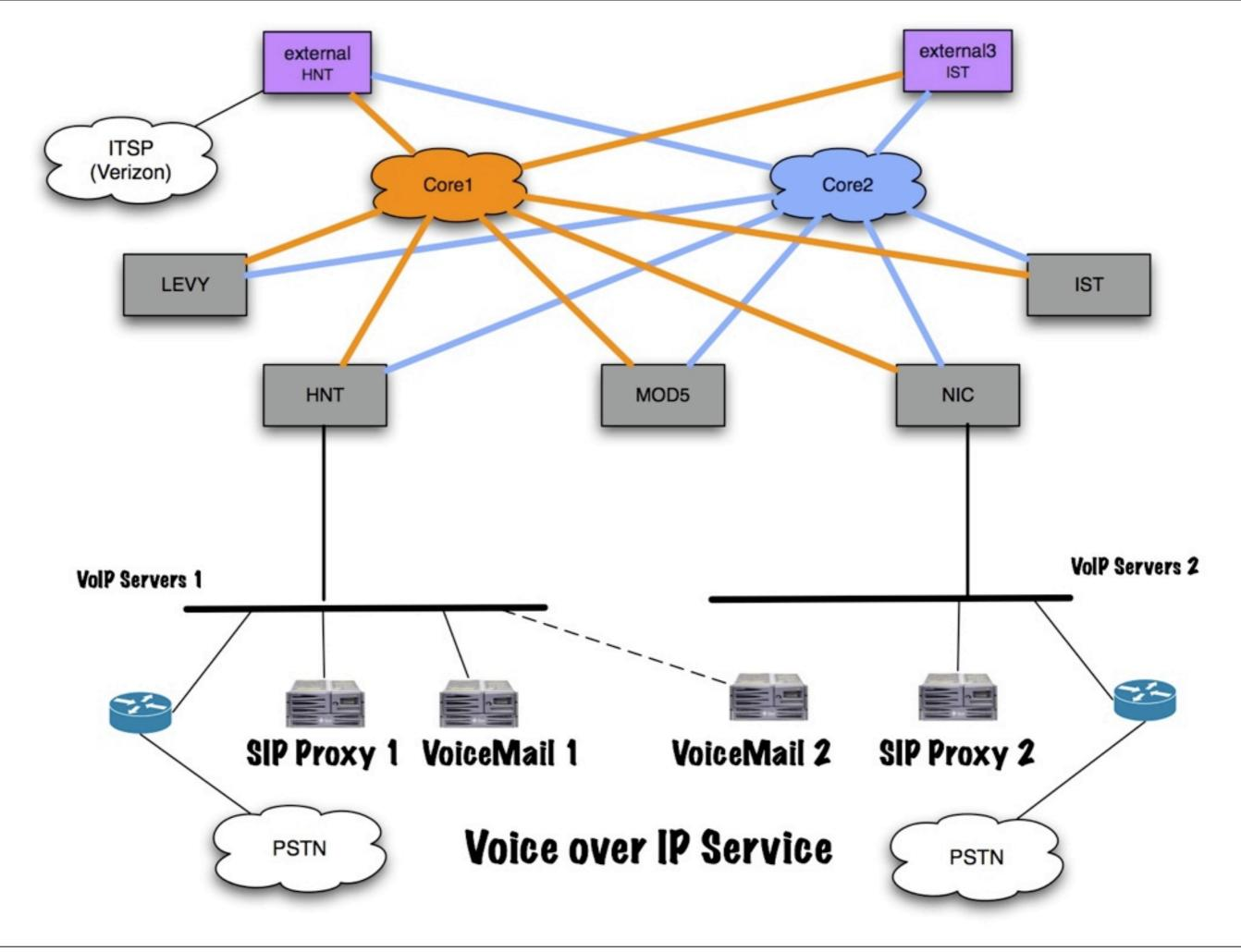


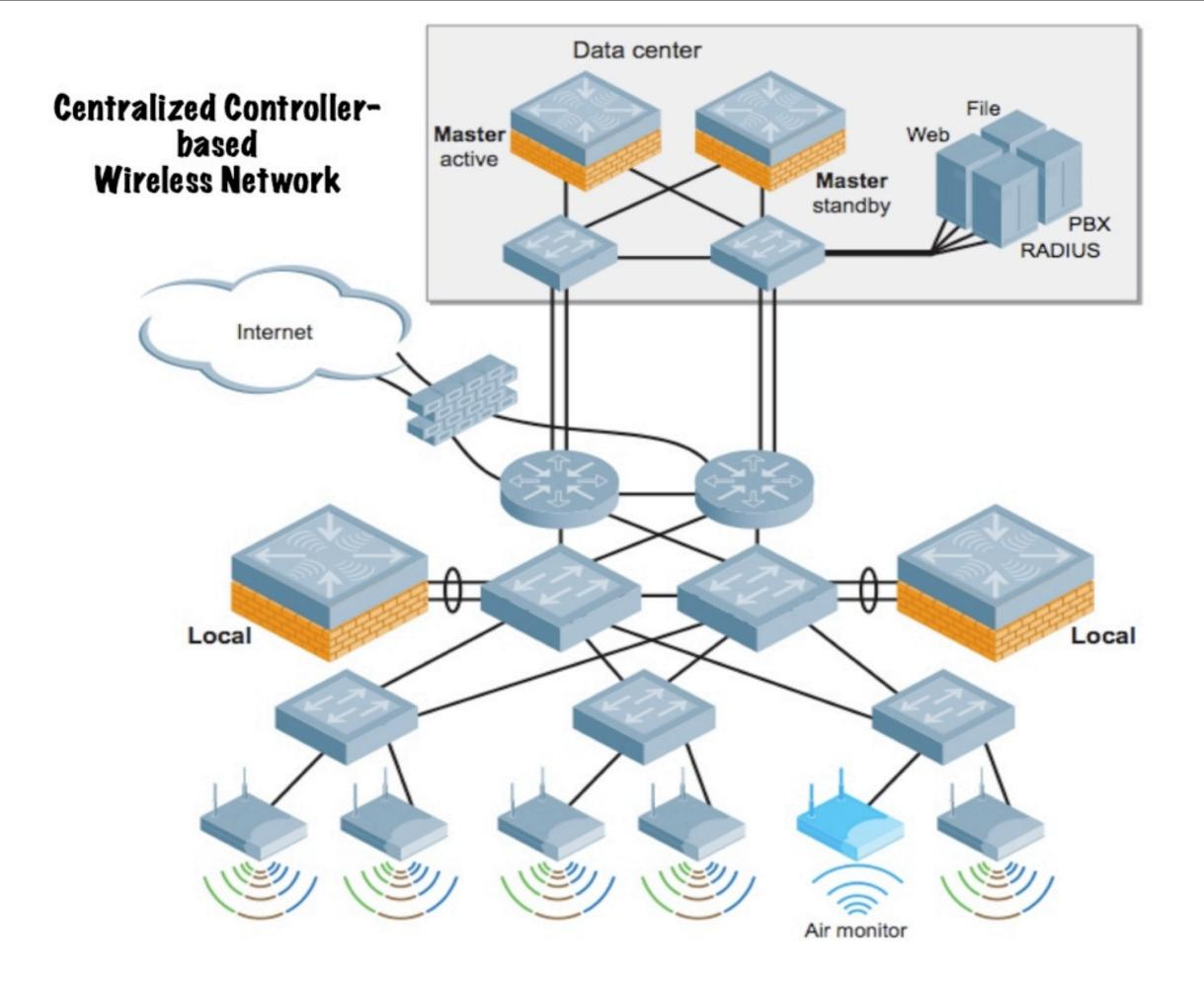






#### **Other Specialized Networks**





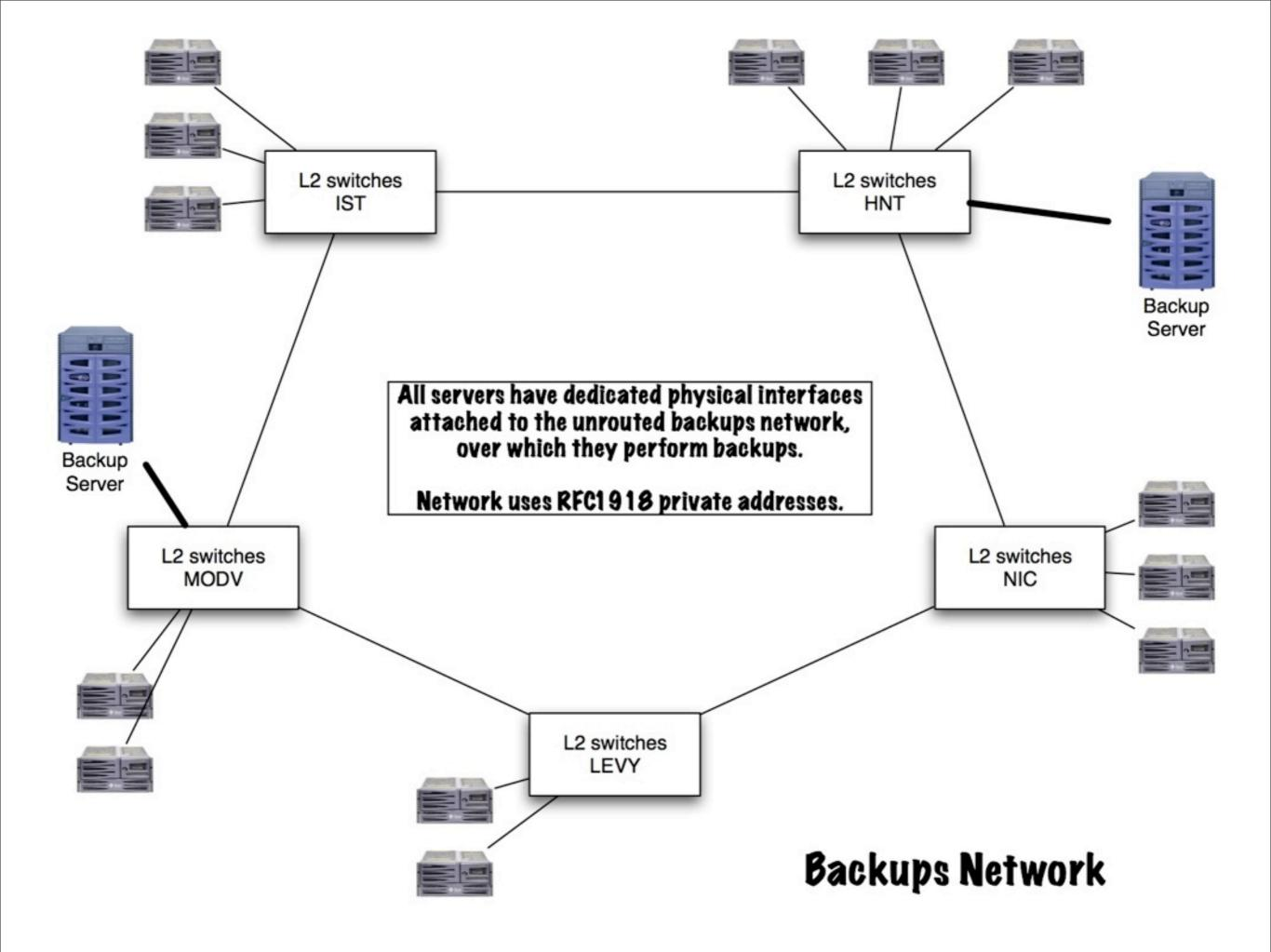
# Wireless Network

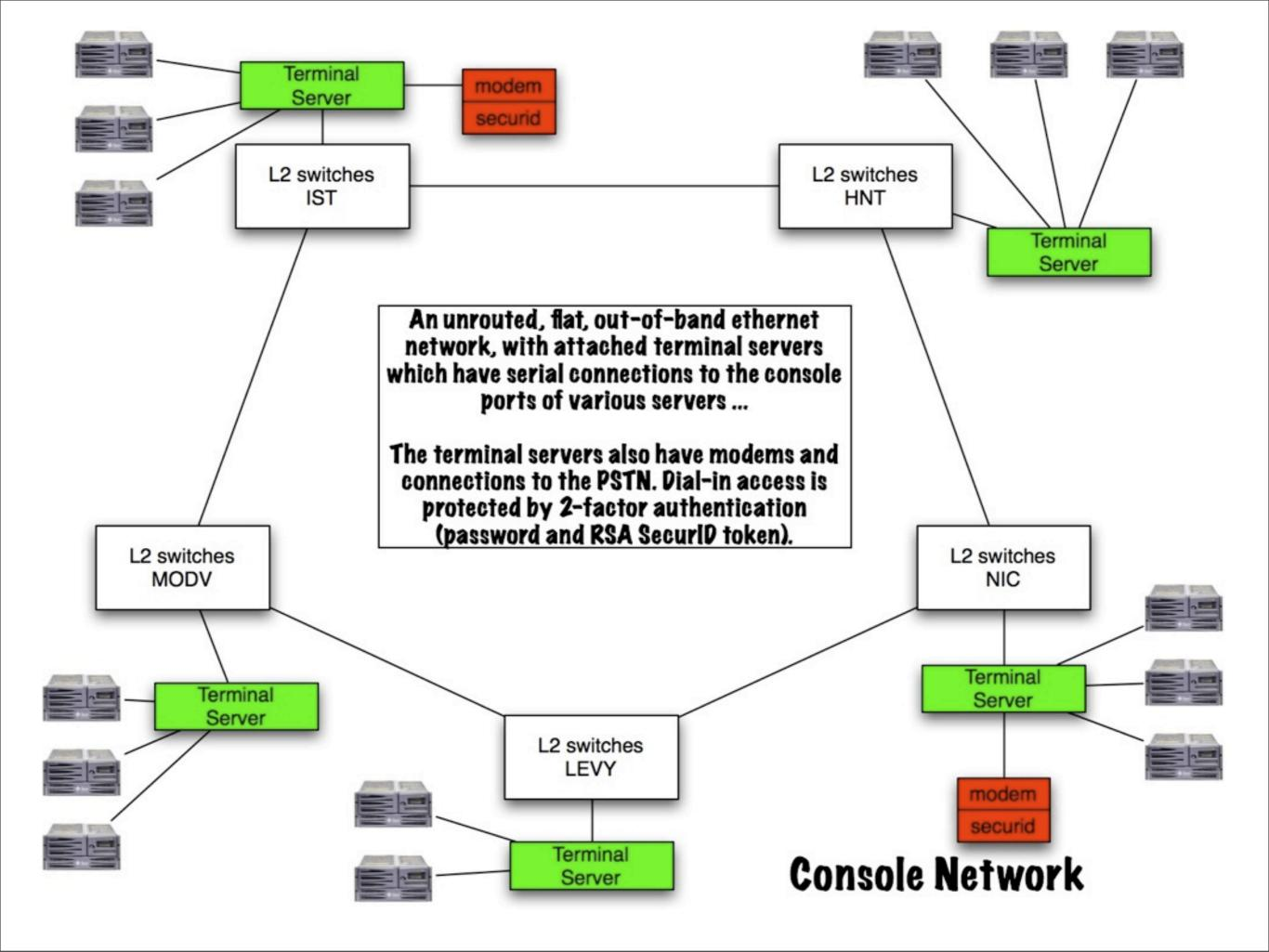
- Centralized Controller based architecture
- Lightweight Access Points
- Security:WPA (interim)
- Full Wireless Sec standard coming (802.11i or WPA2)
- 802.1x authentication (method: EAP-TTLS)

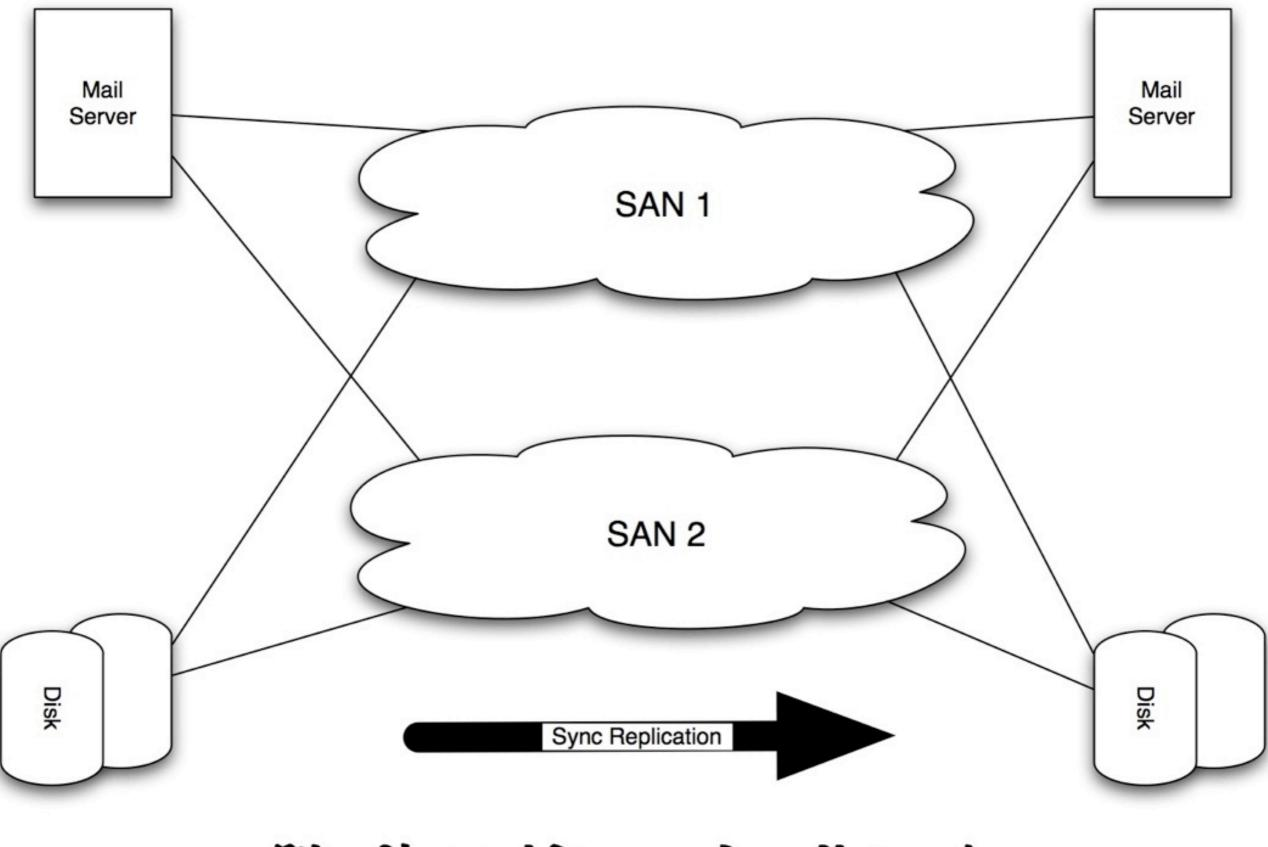
- Controllers act as pass through EAP authenticators
- EAP server: RADIUS
- RADIUS servers perform Kerberos 5 password verification

# Out-of-band networks

- Several out-of-band networks exist
- Not connected to the Internet in any way
- Usually unrouted, flat Layer-2 networks
- Physically separate fiber infrastructure
- Private address space (RFC 1918)
- Uses: storage area network, server backups, console access, netflow collection, etc ...







**FibreChannel Storage Area Networks** 

# MAGPI

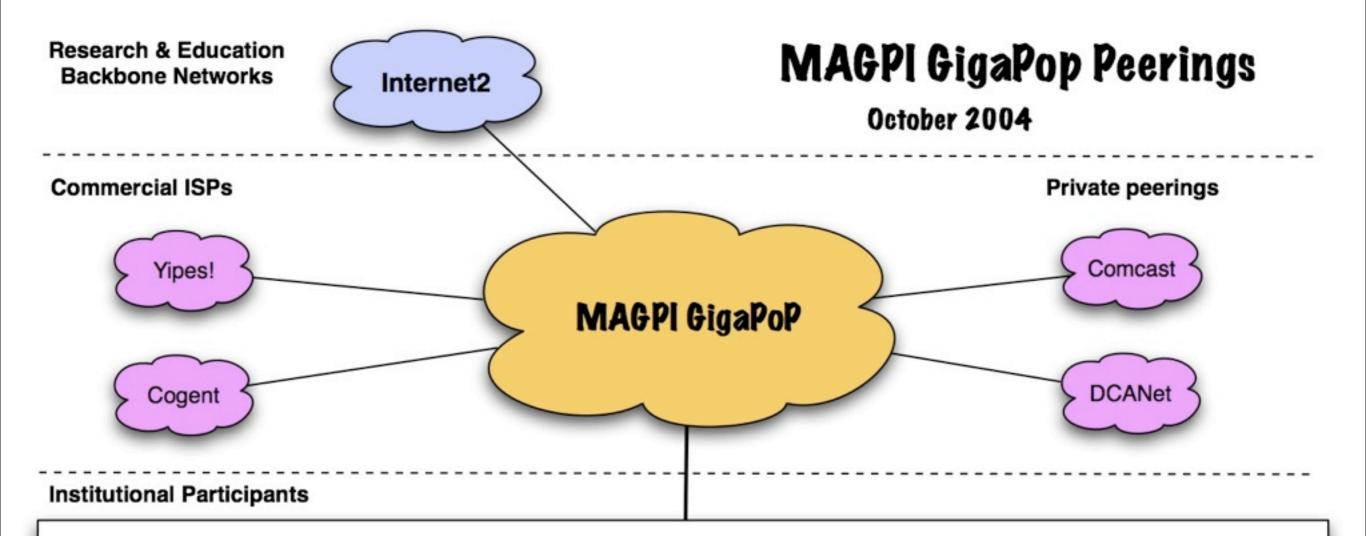
- Mid-Atlantic GigaPoP in Philadelphia for Internet2
- A regional network offering advanced services and connectivity to national and international R&E backbone networks, like Internet2
- Clients include many regional universities, colleges, hospitals, museums, and other non-profits
- Advanced services include IP Multicast and IPv6
- Also offers commercial Internet connectivity

#### Internet2

- Consortium of American universities
- Jointly fund and operate a high performance R&E backbone network
- Access model is via regional aggregation networks, called GigaPoPs (or RONs)

# MAGPI

- Two points of presence:
  - Penn Campus
  - Carrier Hotel at 401 North Broad St
- Locations are connected by dark fiber ring
- DWDM nodes at each end carry misc circuits and services



#### Regular I2 members:

University of Pennsylvania Princeton University University of Delaware Rutgers University Temple University Lehigh University NJ Institute of Technology Seton Hall University Widener University Fox Chase Cancer Center University of Med & Dentistry of NJ

#### Sponsored participants/Affiliates:

Arcadia University Franklin Institute Science Museum Children's Hospital of Philadelphia Thomas Jefferson University Cermusa/St. Francis University C.A.P.E.

#### Other institutions:

The Daily Pennsylvanian University City Sheraton Hotel The Inn at Penn Campus Technologies Inc.

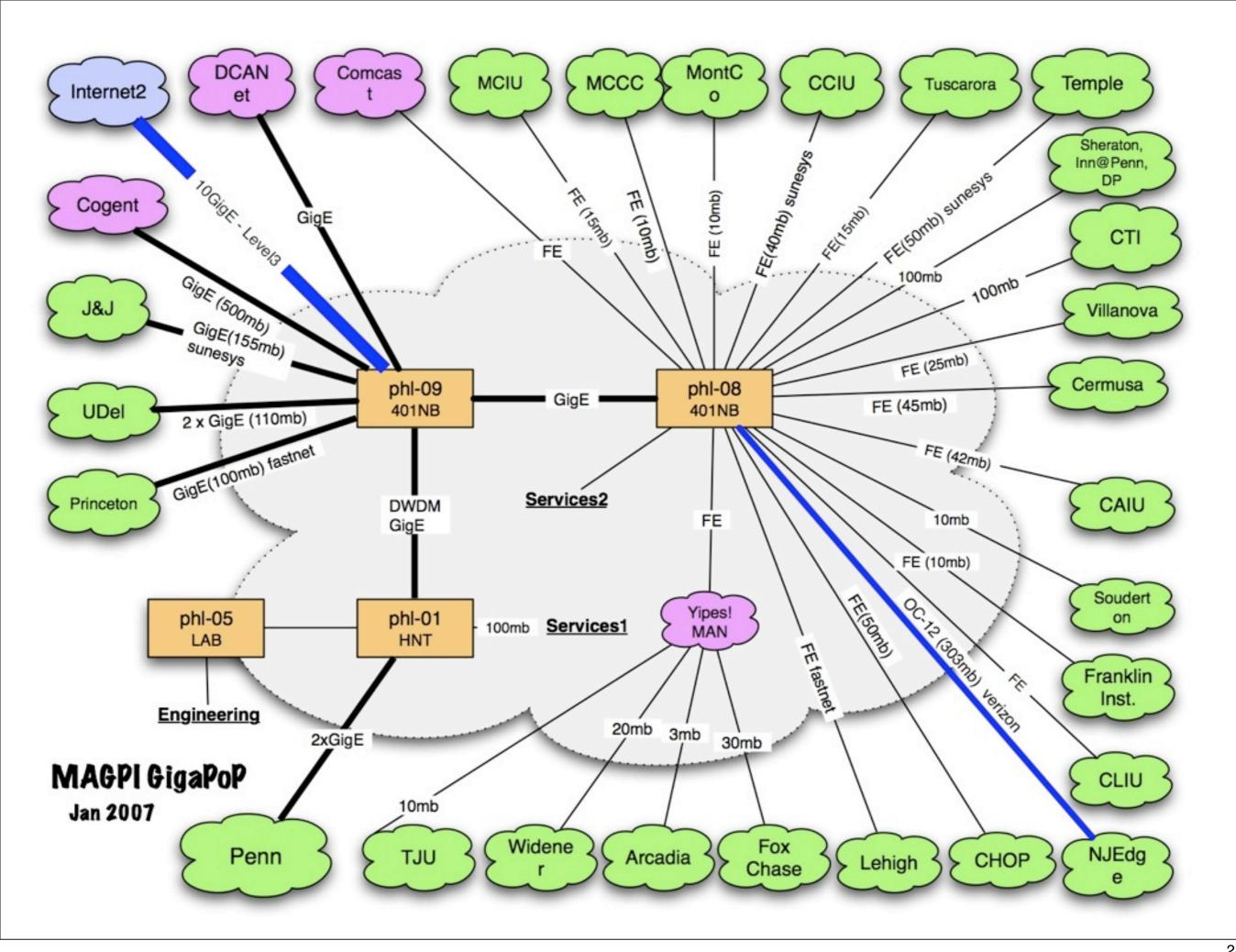
#### SEGP and K-12 units:

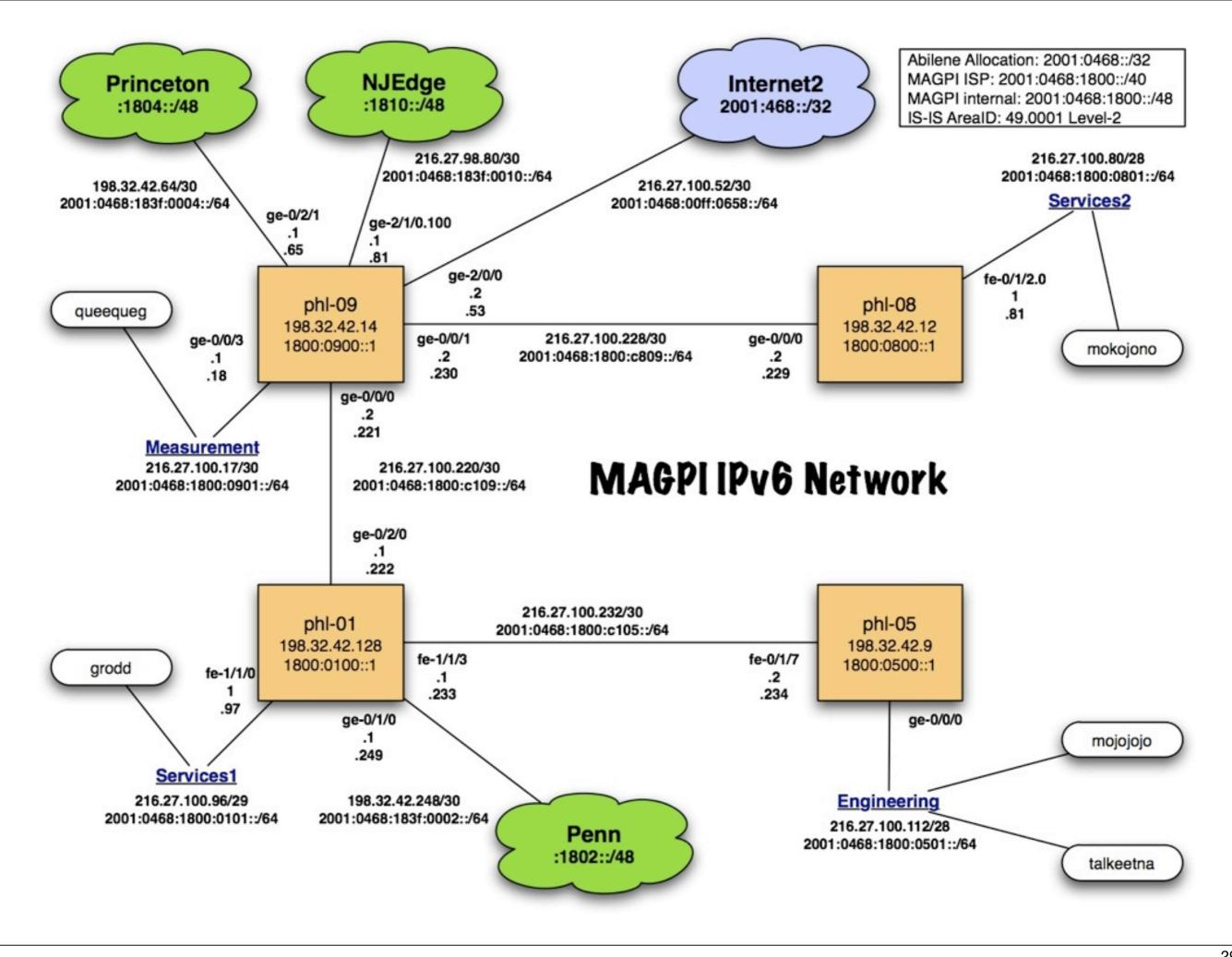
NJEdge

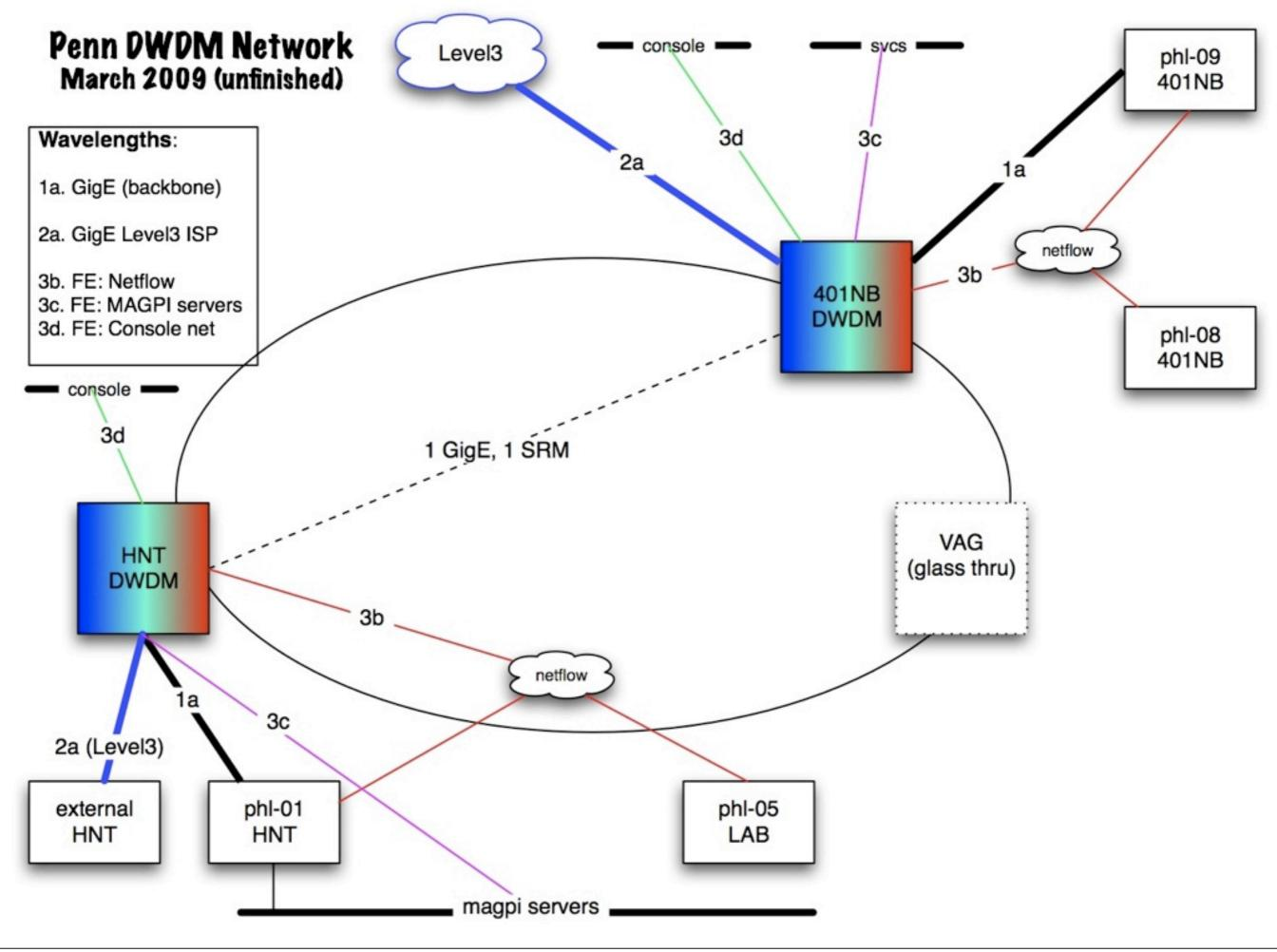
Chester County Intermediate Unit Carbon Lehigh Intermediate Unit Capital Area Intermediate Unit Delaware County Intermediate Unit Montgomery County Intermediate Unit Montgomery County Community Coll. (75 PA K-12 school districts)

#### Corporate members

Johnson & Johnson Pharmaceuticals

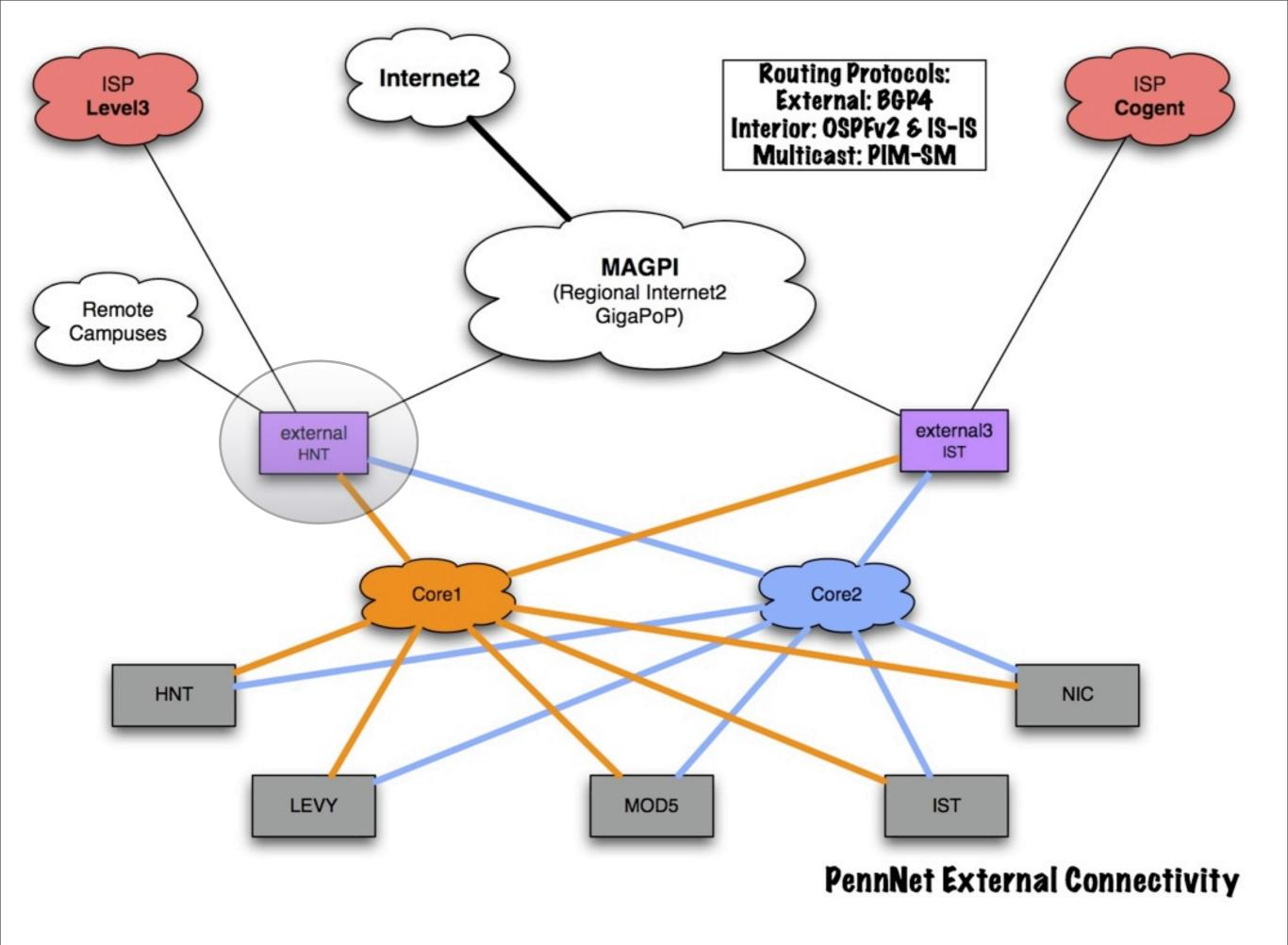






#### Back to BGP ...

Let's look at the BGP configuration and state at a Penn border router



shuque@external> show bgp summary								
Groups: 6 Peers	: 7 Down p	eers: 0						
Table	Tot Paths	Act Paths	Suppressed	His	tory Da	amp S	tate	Pending
inet6.0	1730	1730	0		0		0	0
inet6.2	63	63	0		0		0	0
inet.0	682626	280778	0		0		0	0
inet.2	4491	4491	0		0		0	0
Peer	AS	InPkt	OutPkt	OutQ	Flaps	Last	Up/Dwn	State #A
ctive/Received/	Damped							
4.78.144.21	3356	416741	16558	0	0	5d	6:27:56	Establ
inet.0: 20170	8/276158/0							
128.91.9.2	55	401562	217835	0	0	5d	6:28:01	Establ
inet.0: 66848	/197123/0							
128.91.10.2	55	404571	217863	0	0	5d	6 <b>:</b> 28 <b>:</b> 14	Establ
inet.0: 0/197	123/0							
128.91.63.8	55	11823	326457	0	0	4d	3:01:58	Establ
inet.0: 0/0/0								
193.108.155.102	21357	12414	13547	0	2	4d	7:26:10	Establ
inet.0: 0/0/0								
216.27.100.73	10466	41134	16560	0	0	5d	6:28:39	Establ
inet.0: 12222	/12222/0							
inet.2: 4491/	4491/0							
2001:468:183f:2	::1 10466	34599	16558		0	0	5d 6:27	53 Estab
1								
	inet6.0: 1730/1730/0							
inet6.2: 63/6	3/0							

Level3 ebgp peering

shuque@external> show bqp neighbor 4.78.144.21 Peer: 4.78.144.21+48812 AS 3356 Local: 4.78.144.22+179 AS 55 Description: Level3 ISP Type: External State: Established Flags: <Sync> Last State: OpenConfirm Last Event: RecvKeepAlive Last Error: None Export: [ OUTBOUND-LEVEL3-PREPEND-BGP ] Import: [ INBOUND-LEVEL3-BGP ] Options: < Preference PeerAS Refresh> Holdtime: 90 Preference: 170 Number of flaps: 0 Local ID: 192.84.2.254 Active Holdtime: 90 Peer ID: 4.68.0.60 Keepalive Interval: 30 Peer index: 0 BFD: disabled, down Local Interface: ge-2/1/2.0 NLRI advertised by peer: inet-unicast NLRI for this session: inet-unicast Peer supports Refresh capability (2) Table inet.0 Bit: 30004 RIB State: BGP restart is complete Send state: in sync Active prefixes: 201713 Received prefixes: 276158 Suppressed due to damping: 0 Advertised prefixes: 5 Last traffic (seconds): Received 24 Sent 21 Checked 39 Input messages: Total 416832 Updates 401646 Refreshes 0 Octets 28637686 Output messages: Total 16570 Updates 0 Refreshes 0 Octets 315132 Output Queue[2]: 0

> show route **advertising**-protocol bgp 4.78.144.21

inet.0: 281817 destinations, 683677 routes (281816 active, 0 holddown, 1 hidden) Nexthop Lclpref Prefix MED AS path \* 128.91.0.0/16 Self 55 [55] I \* 130.91.0.0/16 55 [55] I Self 55 [55] I \* 158.130.0.0/16 Self \* 165.123.0.0/16 55 [55] I Self 55 [55] I \* 192.84.2.0/24 Self

> show route **receive**-protocol bgp 4.78.144.21

inet.0: 281825 destin	ations, 683679 routes	(281816 act	tive, 8 holddown, 1 hidden)
Prefix	Nexthop	MED	Lclpref AS path
* 3.0.0/8	4.78.144.21	0	3356 15412 930
4 80 I			
* 4.0.0.0/8	4.78.144.21	0	3356 I
* 4.0.0.0/9	4.78.144.21	0	3356 I
* 4.128.0.0/9	4.78.144.21	0	3356 I
6.1.0.0/16	4.78.144.21	0	3356 701 668 I
6.2.0.0/22	4.78.144.21	0	3356 701 668 I
6.3.0.0/18	4.78.144.21	0	3356 701 668 I
6.4.0.0/16	4.78.144.21	0	3356 701 668 I
[many more lines dele	ted]		

MAGPI IPv4 Peering > show bqp neighbor 216.27.100.73 Peer: 216.27.100.73+2667 AS 10466 Local: 216.27.100.74+179 AS 55 Type: External State: Established Flags: <Sync> Last State: OpenConfirm Last Event: RecvKeepAlive Last Error: None Export: [ export-penn-routes ] Import: [ INBOUND-MAGPI-BGP ] Options: < Preference AuthKey AddressFamily PeerAS Refresh> Authentication key is configured Address families configured: inet-unicast inet-multicast Holdtime: 90 Preference: 170 Number of flaps: 0 Peer ID: 216.27.100.246 Local ID: 192.84.2.254 Active Holdtime: 90 Keepalive Interval: 30 Peer index: 0 BFD: disabled, down Local Interface: ge-2/1/3.550 NLRI advertised by peer: inet-unicast inet-multicast NLRI for this session: inet-unicast inet-multicast Peer supports Refresh capability (2) Table inet.0 Bit: 30001 RIB State: BGP restart is complete Send state: in sync Active prefixes: 12222 Received prefixes: 12222 Suppressed due to damping: 0 Advertised prefixes: 5 **Table inet.2** Bit: 40000 RIB State: BGP restart is complete Send state: in sync Active prefixes: 4491 Received prefixes: 4491 Suppressed due to damping: 0 Advertised prefixes: 4

ng-protocol bgp 216	.27.100.73			
tions, 683687 route	es (281817 act	tive, 8 hol	ddown, 1 hid	den)
Nexthop	MED	Lclpref	AS path	
Self			I	
ons, 4495 routes (4	495 active, (	0 holddown,	0 hidden)	
Nexthop	MED	Lclpref	AS path	
Self			I	
Self			I	
Self			I	
	tions, 683687 route Nexthop Self Self Self Self Self ons, 4495 routes (4 Nexthop Self Self	Nexthop MED Self Self Self Self ons, 4495 routes (4495 active, 0 Nexthop MED Self Self	tions, 683687 routes (281817 active, 8 hol Nexthop MED Lclpref Self Self Self Self Self ons, 4495 routes (4495 active, 0 holddown, Nexthop MED Lclpref Self Self	tions, 683687 routes (281817 active, 8 holddown, 1 hid Nexthop MED Lclpref AS path Self I Self I Self I Self I Self I ons, 4495 routes (4495 active, 0 holddown, 0 hidden) Nexthop MED Lclpref AS path Self I Self I

shuque@external> show route receive-protocol bgp 216.27.100.73
inet.0: 281826 destinations, 683682 routes (281815 active, 10 holddown, 1 hidden

Ι

Self

\* 192.84.2.0/24

)

,				
Prefix	Nexthop	MED	Lclpref	AS path
* 4.79.201.0/26	216.27.100.73			10466 11537 10
886 40220 I				
* 6.1.0.0/16	216.27.100.73			10466 11537 66
8 I				
* 6.2.0.0/22	216.27.100.73			10466 11537 66
8 I				
* 6.3.0.0/18	216.27.100.73			10466 11537 66
8 I				
* 6.4.0.0/16	216.27.100.73			10466 11537 66
8 I				
[many more lines deleted	••]			

shuque@external> show bgp summary								
Groups: 6 Peers	: 7 Down p	eers: 0						
Table	Tot Paths	Act Paths	Suppressed	His	tory Da	amp S	tate	Pending
inet6.0	1730	1730	0		0		0	0
inet6.2	63	63	0		0		0	0
inet.0	682626	280778	0		0		0	0
inet.2	4491	4491	0		0		0	0
Peer	AS	InPkt	OutPkt	OutQ	Flaps	Last	Up/Dwn	State   #A
ctive/Received/	Damped							
4.78.144.21	3356	416741	16558	0	0	5d	6:27:56	Establ
inet.0: 20170	8/276158/0							
128.91.9.2	55	401562	217835	0	0	5d	6:28:01	Establ
inet.0: 66848	/197123/0							
128.91.10.2	55	404571	217863	0	0	5d	6 <b>:</b> 28 <b>:</b> 14	Establ
inet.0: 0/197	123/0							
128.91.63.8	55	11823	326457	0	0	4d	3:01:58	Establ
inet.0: 0/0/0								
193.108.155.102	21357	12414	13547	0	2	4d	7:26:10	Establ
inet.0: 0/0/0								
216.27.100.73	10466	41134	16560	0	0	5d	6:28:39	Establ
inet.0: 12222	/12222/0							
inet.2: 4491/	4491/0							
2001:468:183f:2	::1 10466	34599	16558		0	0	5d 6:27	53 Estab
1								
	inet6.0: 1730/1730/0							
inet6.2: 63/6	3/0							

#### > show route www.mit.edu

inet.0: 281832 destinations, 683694 routes (281831 active, 0 holddown, 1 hidden) @ = Routing Use Only, # = Forwarding Use Only + = Active Route, - = Last Active, \* = Both

18.0.0.0/8 \*[BGP/170] 5d 06:54:12, localpref 220
 AS path: 10466 11537 10578 3 I
 > to 216.27.100.73 via ge-2/1/3.550
 [BGP/170] 5d 06:53:14, MED 0, localpref 100
 AS path: 3356 3 I
 > to 4.78.144.21 via ge-2/1/2.0
 [BGP/170] 1w3d 07:21:09, MED 13011, localpref 100
 AS path: 174 3 3 3 I
 to 128.91.9.2 via ge-2/0/0.0
 > to 128.91.10.2 via ge-2/0/1.0

Active path (\*) was selected by BGP's path selection algorithm, because it has a higher Local pref value. This path goes through the MAGPI peering (AS 10466, next hop 216.27.100.73). The path to <u>www.mit.edu</u> traverses 4 Autonomous systems (10466 MAGPI, 11537 Internet2, 10578 NOX/Harvard, and 3 MIT).

The 2nd path that was not preferred through Level3, actually has fewer AS hops. M.I.T. appears to be directly connected to Level3. The 3rd path is learned by internal BGP from the order border router through Cogent. MIT has prepended it's AS to this advertisement probably for traffic engineering reasons.

# Questions?

Shumon Huque Networking & Telecommunications Information Systems & Computing University of Pennsylvania

E-mail: <u>shuque -@- upenn.edu</u> Web: <u>http://www.huque.com/~shuque/</u>